

425U

Commercial Sectional Doors 1¾" Polyurethane Insulated Sections





BEST



Door: 10 yr



Hardware: 1 yr | Springs: 1 yr



- R-16.1 Thermal Rating
- Steel Construction
- 1¾" Polyurethane

- White + Custom Color
- 3 Window Designs
- Stainless Steel Accent Designs

Thermal Rating



Low Maintenance



Section Detail

SECTION DETAIL 425U panels are produced in stucco texture for shallow ribbed design or optional smooth texture for flush design. The door panels are prepared inside and out to offer maximum protection to provide you with a longlasting surface finish and reduced maintenance cost

Left Facing Page Image:

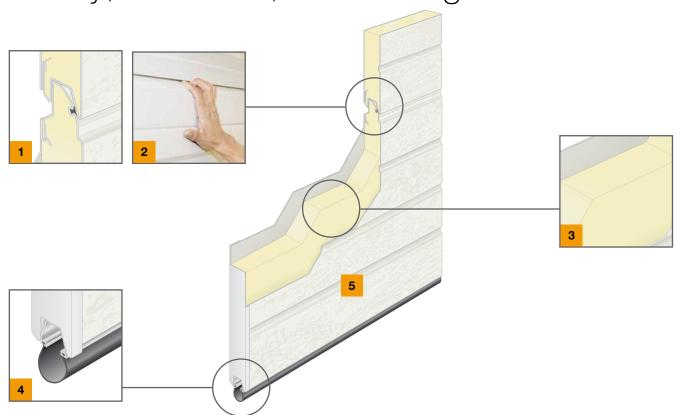
Custom Galaxy Paint color flush panel

Bottom Left Image:

Close-up of a flush panel with smooth texture.



The Industry Leader in Innovative Door Safety, Insulation, and Strength



Between Section Seals 1

Specially designed seals act as a gasket between sections to reduce the air infiltration while further enhancing the insulation properties.

Bottom Weather Seal 4

Keeps out wind, rain, debris and other elements for added energy savings.

FingerGuard™ Pinch-resistant 2 Section Joints

Prevent fingers from getting caught between the door sections reduces the risk of injuries which may result in worker's compensation claims.

Panel Surface Treatment 5

Galvanized finished painted steel provides superior corrosion resistance for years of trouble-free performance.

Proprietary Urethane Blend 3

Perfected over generations, our precisely engineered polyurethane outperforms its competitors in strength, energy efficiency, and density every time.


Panel Design







Color Options









Window Design Options








- 1 Window 24" X 8"
- 2 Window 24" X 12"

3	Aluminum	Full	Viev
_			


Door Width	Maximum Number of Windows	
Up to 9' 2"	2	
9' 3" to 12' 2"	3	
12' 3" to 16' 2"	4	
16' 3" to 19' 2"	5	
19' 3" to 20' 2"	6	


Stainless Steel Accent Design Options

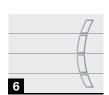












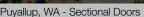
- 1 Square windows vertical positioning
- 2 Rectangular windows vertical positioning
- 3 Circular windows vertical positioning

- Bar shaped applique vertical positioning
- 5 Square strip applique horizontal positioning
- 6 Arch shaped applique vertical positioning



FIVE PRODUCTION PLANTS, ONE FAMILY







Montgomery, IL - Sectional Doors



Barrie, ON (CAN) - High Performance Doors



As one of the world's leading

manufacturers of doors we're committed to providing the best quality, value, and

Whether residential, commercial or

industrial, we have the door you're

you the perfect array of benefits and options to satisfy your customers.

looking for. Each Hörmann product gives

Call toll free

Eastern & Central US: 877.654.6762 Western US: 800,522,2264 Canada: 833.743.2443

Contact

Email: info@hormann.us Website: hormann.us

Follow us on social media



selection.





AVAILABLE FROM:

